Date Printed: 04/21/2009

JTS Box Number: IFES_65

Tab Number: 63

Document Title: How to Vote

Document Date: 2001

Document Country: Kosovo


Document Language: English

IFES ID: CE00907

The Ballot.

Instructions:

1. Choose only one political entity from the list and mark your choice in the box next to it.



2. You may choose only one political entity. This means you must tick only one box. You must not make any other mark or write anything else on the ballot paper. Writing anything else on the ballot may invalidate your ballot.

Your vole is secrel.


7.00 until 19.00.

If you are not in the queue
by 19.00 —
you will not be able to vote.

Don't come at the last minutes

Practical tips

- Don't forget to bring your UNMIK ID card or your registration receipt AND another form of photo identification.
- Before you go, make sure you are going to the correct location.
- There will be very limited parking space. If you don't have to travel by car, leave your car at home. Otherwise, travel with other people in the car.
- Follow the instructions on the signs and provided by the Polling Centre officials.
- Don't show up at the last moment.







Kosovo Assembly Clection 2001



OSC e



At the Polling Centre

olling Centres are the buildings, often schools, where you will vote. Polling Centres may contain one or several Polling Stations.

Once you arrive, signs outside the Polling Centre will indicate the Polling Centre number. Some larger Polling Centres will be in two buildings - you will be in one or the other depending on your family name, and there will be clear signs outside the Polling Centre to tell vou where to vote.


Make sure you are at the right Polling Centre, or ask a Polling Centre assistant for help.

Inside the Polling Centre, your Polling Station will be determined by the first letter(s) of your family name. It is easy to find the way to your Polling Station. Polling Centre assistants and signs on and inside the Polling Centre will instruct you where to go. In larger Polling Centres, there will also be a helpdesk where you can go to if you need further assistance.



In the Polling Station

The Polling Station is where you cast your ballot. Voting is a simple procedure:



Before you present your photo ID card. your finger will be checked for indelible ink to see whether you have already voted.

To

ensure

the voting

and counting process is

transparent, you will find observers

No one in any to try to influence your voting

part of the Polling Centre is allowed decision or watch how you vote.



If you are in the wrong Polling Station, your

name will not be on the Final Voters' List. But if you have a photo ID, your

name, date-of-birth, and registra-

tion number will be written on a

special Conditional Ballot

Envelope. You will mark

your ballot and place

your finger.

Then they

will issue

ballot

paper

you with a

Your ID will be

checked against

the Final Voters'

on the list you will

List. If you are

be asked to sign

next to your name.

it in a secrecy envelope and then into a Conditional Ballot Envelope, which

you will then

have to put into the ballot

box. Your con-

ditional ballot

will be counted

if you are a regis-

tered voter and have

not already voted in this

Election, Your conditional

ballot is as secret and valid

as anyone else's ballot.

The Polling Station will be managed by a Polling Station Committee

made up of people from your neighbourhood trained by the OSCE. An OSCE International Polling Station Supervisor will make sure that all of the rules are followed.



You will then go behind the polling screen alone and mark your ballot paper in secrecy -Remember, choose only one political entity

from the list and mark your choice in the box next to it. You must not make any other mark or write anything else on the ballot paper. Writing anything else on the

from the international community.

Fold the ballot

it in the ballot

paper and place

Accredited representatives of domestic organisations, political parties, coalitions, citizen's initiatives and independent candidates will also observe the process. The media may also be present.

ballot may invalidate your ballot.